Pennsylvania DOT's focus on TSMO



TSMO Program Plan Roundtable June 25, 2018



Capability Maturity

Pennsylvania Self-Assessment

| Elements | Level 1 Performed | Level 2 Managed | Level 3 Integrated | Level 4 Optimizing |
|----------------------------|----------------------|--------------------|-----------------------|-----------------------|
| Planning & Programming | | | | |
| Systems & Technology | | | | |
| Performance | | | | |
| Culture | | | | |
| Organization & Staffing | | | | |
| Collaboration | | | | |



Capability Maturity

Target

| Elements | Level 1 Performed | Level 2 Managed | Level 3 Integrated | Level 4 Optimizing |
|----------------------------|----------------------|--------------------|-----------------------|-----------------------|
| Planning & Programming | | | | |
| Systems & Technology | | | | |
| Performance | | | | |
| Culture | | | | |
| Organization & Staffing | | | | |
| Collaboration | | | | |
| | | | | TSMO |

TSMO Key Deliverables

TSMO Strategic Framework



TSMO Program Plan

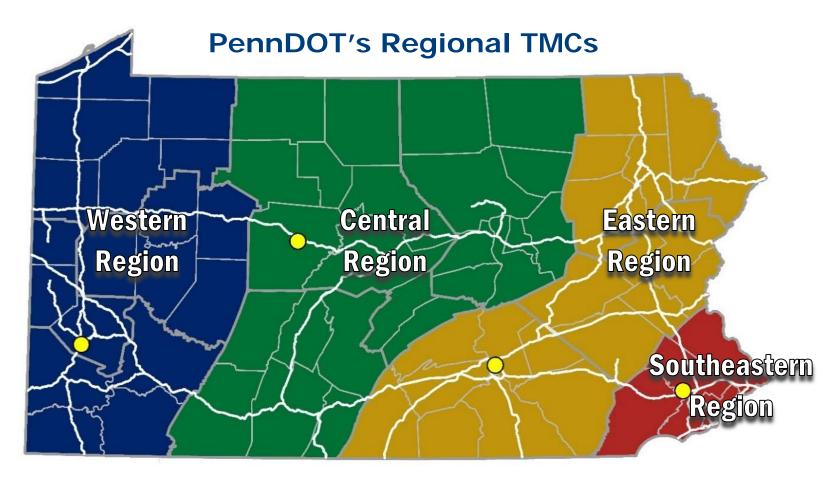


TSMO Guidebook Series





TSMO Planning Efforts





11 PennDOT Districts



23 Planning Partners



TSMO Speed Dating





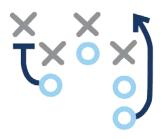


TSMO Program Plan: Needs

- Plan for Operations Earlier
- Provide Adequate Funding & Guidance
- Establish Performance Measures
- Foster Knowledge & Provide Training
- Improve Intra-Agency Coordination
- Improve Interagency Coordination
- Appropriate Staffing & Org Structure
- Proper Documentation & Tools



Vision for TSMO



TSMO PURPOSE

A way to address reliability, mobility, and congestion by utilizing strategies rather than just trying to build our way out.



TSMO Vision

A less congested, more reliable network.



TSMO Mission

Move people and goods, from Point A to Point B, as efficiently, safely, and reliably as possible.



TSMO Marketing





Importance of TSMO

PENNSYLVANIA MOBILITY



102B

VMT annually

Circle the world more than 4M times

PENNSYLVANIA TRAFFIC



264M+

annual hours of delay

31.5 hours per driver

PENNSYLVANIA ENVIRONMENTAL



133M+

gallons of wasted fuel

11.1 gallons per vehicle

PENNSYLVANIA CONGESTION



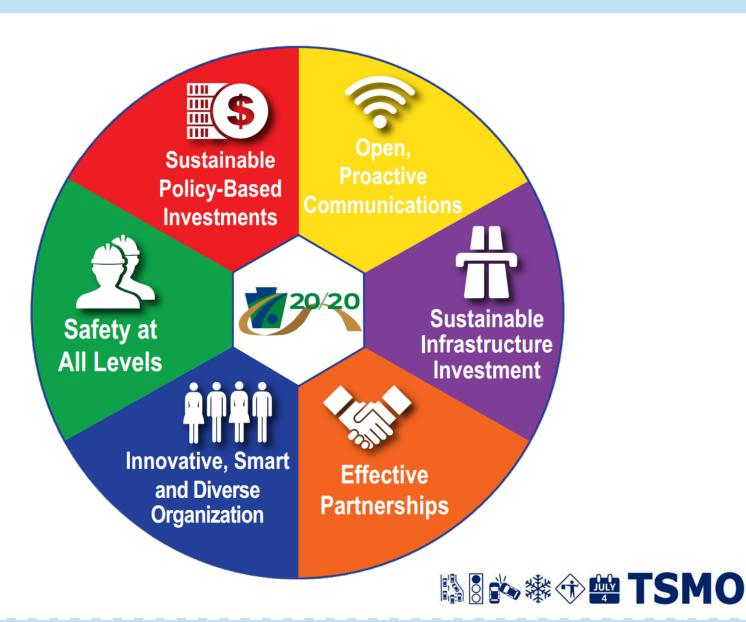
\$6T

annual cost of congestion

\$730 per driver

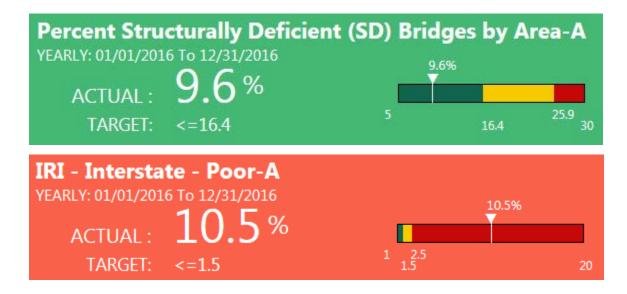


PennDOT 20/20 Strategic Themes



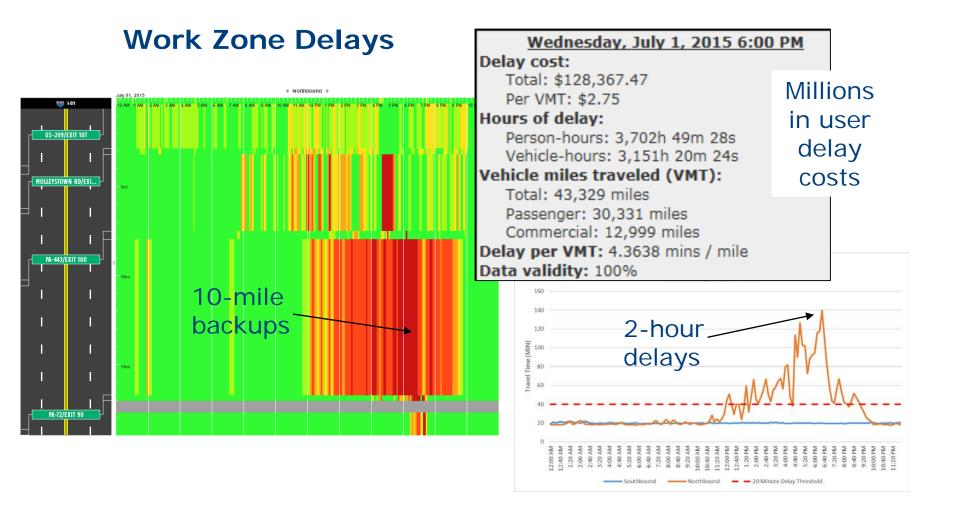
Performance Scorecard

- Bridge (5)
- Contract Mgmt (7)
- Pavement (6)
- Permitting (1)
- Planning (2)
- QA/Testing (2)
- Safety (5)



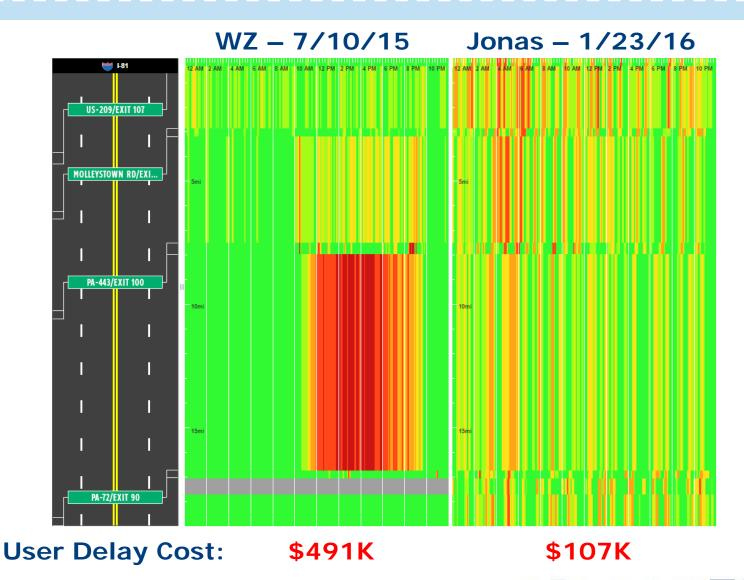


Self-Inflicted Delay





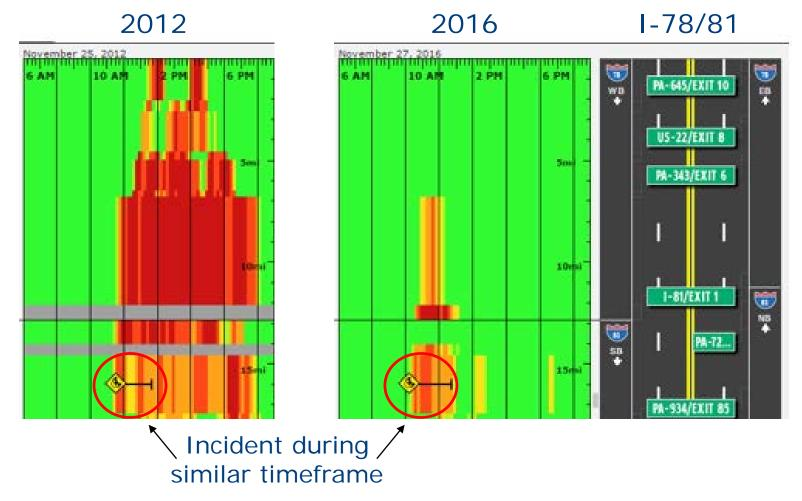
Winter vs Work Zones





Effective TSMO Efforts

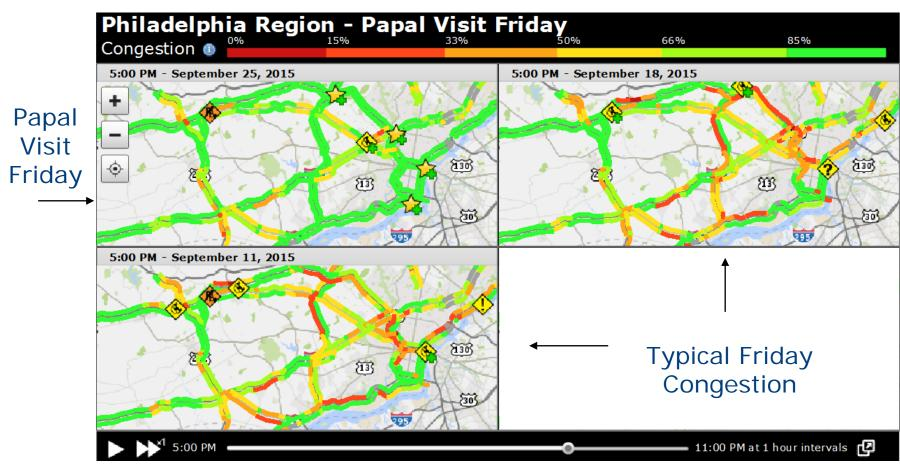
Thanksgiving Initiative





Effective TSMO Efforts

Papal Visit





Effective TSMO Efforts

Robinson Town Center / Summary Park Drive - SPC



Reduced Vehicle hours of travel



Reduced Fuel Consumption



Reduced Total Pollutant Emissions



First Year Benefits

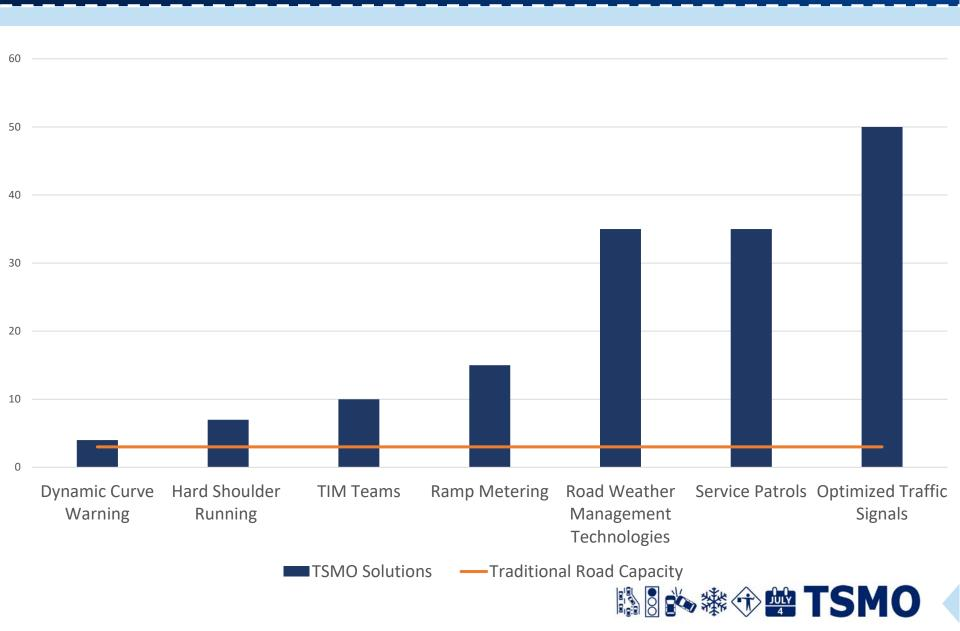
\$1,736,139

Benefit Cost Ratio

57:1



Benefits of TSMO Strategies



Value of TSMO



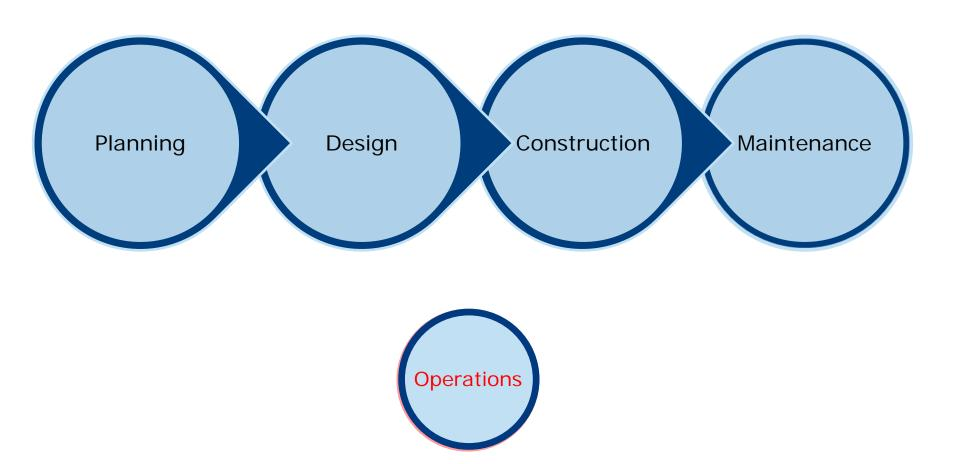
Dedicated \$\$



Acceptable?



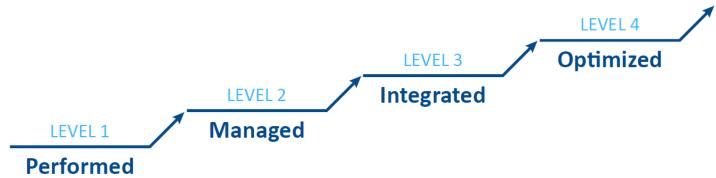
Project Life Cycle





Early TSMO Results

- Additional funding for antiquated ITS devices
- Consideration for TSMO/ITS as part of the Interstate TIP
- Leadership support for TSMO Guidebook series
- Developing plan for future fiber deployment
- Working to integrate TSMO into the planning process
- District and planning partner support for TSMO
- Interest in using performance data to make decisions
- Active role in CAV at all levels
- Secretary on ITS America Board







Douglas Tomlinson, P.E.

PA Department of Transportation 717.787.3657 dtomlinson@pa.gov



